
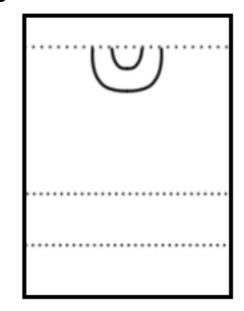
## Suitcase Handout

Follow the steps below with a separate piece of paper to create your own suitcase!

1 Fold on dotted line




3



Unfold.

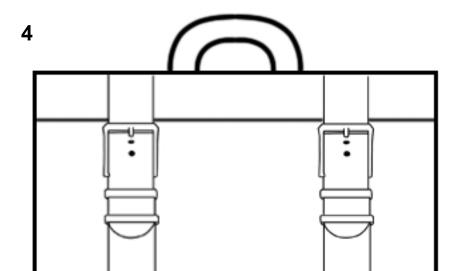
Cut an upside down "u shape" and fold on the dotted lines for the suitcase handle.

2





Use an accordion fold along the dotted lines.



Refold, color, and draw on buckles!

On the inside, draw pictures of things you would pack for a vacation! Use these categories:

Toiletries, clothes, electronics, Miscellaneous